

FIBER LASER

Technologies

HD-F / HD-FL

HD-FF

HD-F COMBI

HD-F BH

HD-FA

HD-FO



- Easy to Use
- High Quality Cutting
- Low Energy Consuption
- Faster
- Efficient
- Winning
- Ergonomic











As a total supplier for sheet metal manufacturing with almost 60 years of experience, Durma understands and recognizes the challenges, requirements and expectations of the industry.

We strive to satisfy the ever higher demands of our customers by continuously improving our products and processes while r searching and implementing the latest technologies.

In our three production plants with a total of 150.000 m², we dedicate 1,000 employees to delivering high quality manufacturing solutions at the best performance-to-price ratio in the market.

From the innovations developed at our Research & Development Center to the technical support given by our worldwide distributors, we all have one common mission: to be your preferred partner.

Present Durmazlar machines with **DURMA** name to the world.





Top quality

components

High technology, modern production





High quality machines designed in R&D Centre

The Winning Force

Low operating cost and energy consumption

Globally recognized high performance components

Precise cuts and high durability

High profit margin



Fiber Lasers provide innovative solutions

Perfect results on variety of material

Efficient and precise cuts on thick and thin material

Low investment and operating costs

Modern and compact design

Fast service with remote control



Fiber Laser Technologies

Fiber lasers outshine with its fast cutting and energy efficiency abilities when especially its compared to CO₂ lasers. Easy use, maintenance and service has been achieved by the high technology of Fiber Lasers. Globally recognized efficient components used in *DURMA* Fiber Lasers add value to your company.

Rack & Pinion and Linear Motor Motion tecnologies allows us achieve 3G accelaration. We always strive to serve quality, performance and efficiency to our clients.

DURMA Fiber Laser is unrivaled with its rigid body structure, perfect filtration system, compact design, efficiency and user friendliness.

Rack and Pinion Motion System (HD-F Series)

Axes motionis achieved by rack and pinion design. There are not any intermediate load transmitting elements between the motor and the pinion which otherwise could cause precision losses. High precision two-day, hardened helical racks with low clearance make it possible to achieved very high accelaration (synchronized 28 m/s²), speed (synchronized 170 m/min.) and accuracy (0,05 mm) values.





Linear Motor Motion System (HD-FL Series)

Moving axes are driven by high velocity and accelaration linear motors which are the latest deve lopment in linear technology.

These motors make it possible to achieve very high accelaration (synchronized 35 m/s²), speed (synchronized 280 m/min.) and accuracy (0,03 mm) values.





Fiber Laser Power Source

Resonator	2.0 kW	4.0 kW	6.0 kW	8.0 kW	10.0 kW	15.0 kW	20 kW
Product designation	YLS-2000	YLS-4000	YLS-6000	YLS-8000	YLS-10000	YLS-15000	YLS-20000
Available operation modes	CW, QCW, SM						
Polarization	Random						
Available output power	200-2000 w	400-4000 w	600-6000 w	800-8000 w	1000-10000 w	1500-15000 w	2000-20000 w
Emission wavelength	1070 -1080nm						
Feed fiber diameter		Available in single mode, 50, 100, 200, 300µm					
Ancillary Options	Options Available: Internal coupler, Internal 1x2 beam switch, Internal 50:50 beam splitter, External 1x4 or 1x6 beam switch						
Interface	Standard: La	Standard: LaserNet, Digital I/O, Analog Control Additional Options: DeviceNet or Profibus					

Material (Cutting Capacity)	YLS 2000 (2kW)	YLS 4000 (4kW)	YLS 6000 (6kW)	YLS 8000 (8kW)	YLS 10000 (10kW)	YLS 15000 (15kW)	YLS 20000 (20kW)
Mildsteel (s235jr)	12 (16) mm	20 (22) mm	25 mm	25 (30) mm	30 mm	35 (40) mm	40 (50) mm
Stainless Steel (1.4301)	6 (8) mm	10 (12) mm	15 (20) mm	20 (25) mm	25 (30) mm	35 (40) mm	40 (50) mm
Aluminum (AlMg3)	6 (8) mm	12 (15) mm	20 (25) mm	25 (30) mm	25 (30) mm	35 (40) mm	40 (50) mm
Copper	3 mm	6 mm	10 mm	12 mm	15 mm	15 mm	15 mm
Brass	6 mm	10 mm	12 mm	15 mm	20 mm	20 mm	20 mm

^{*}Standard cutting parameters.

Factors such as rust, shell formation, paint, label, pitch shifts on the surface, rolling defects, rusts on the surface of the material, affect the black sheet cutting negatively. The top and bottom surfaces of the material to be cut must be clean. The cutting quality and cutting speeds of sandblasted sheets vary.

Low Operating Costs

- Low energy consumption
- Low cost per component
- Optimised focal distance for all thickness values
- Maintenance free operation
- Compact design, fast installation
- Rigid body structure, high durability

Laser Cutting Head

The ProCutter offers a complete solution for the laser-based fusion cutting of thin and medium material thickness in the wavelenght range around 1µm. In flame cutting, greater material thicknesses can also be processed while maintaining high standards of quality. The potential of the cutting head is optimally converted into productivity, especially in the case of flatbed and pipe cutting machines, where innovative technologies are combined with proven concepts, providing the best possible performance, range of flexibility and degree of reliability.

The combination of proven technology and optimized design enables processing with up to 40 kW laser power in the nead-infraded range - and gives you reduced installation space and weight at the same time. A robust and dustproof housing ensures a long service life and allows external linear drive accelarations up to 4.5 genabling an efficient cutting operation. High-quality optics and the highest standards of quality in manufacturing and assembly ensure optimum laser beam guidance and shaping with high focal position stability, even at high laser power.

Efficient


Lightweight and slim design created for fast acceleration and cutting speed Motorized focus position adjustment for automatic machine setup and piercing work Drift-free, fast-reacting distance measurement Permament protective window monitoring Values displated via bluetooth

Flexible

Selectable optical configuration, optimized for the range of applications Straight and angled design versions adapted to the machine concept Zoom lens for automatically adjusting the focus diameter Motorized or manual focal position adjustment

User Friendly & Safe


Completely dustproof beam path with protective windows
LED operating status display
Display of operating parameters via Bluetooth® and interface for machine control
Pressure monitoring in the nozzle area (gas cutting) and in the head
Monitoring of the piercing process and detection of cutting breaks with CutMonitor



App for iOS and Android gadgets

Dynamic laser cutting machines require smart cutting heads for its operations. ProCutter offers a fully-integrated sensor system that monitors the cutting process and provides the relevant information to the user.

The ProCutter ensures that each component can be re-manufactured at a high standard of quality.



Higher Acceleration on Z-Axis

Lighter and strongly rigid bridge does not allow it to vibrate at high speed and obtain high accurate cutting geometry.

Equipped with world's favorite head "Precitec".

During the construction of the bridge all kind of deformations analyzed and prevented.





Shuttle Table

Servo controlled shuttle table system applied to HD-F 3015 (Standard) and HD-F 4020 (Option) series machines reduces the changeover times by 40%. For 3015 series it drops down to 19 sec. and for 4020 series, to 29 sec.

The shuttle table is fully automatic and maintenance-free on all machines. Hydraulic oil is not used and changing the table is fast, soft and has low energy cost.

Table change time is 40 seconds in HD-F 4020 series. and 45 seconds in the HD-F 6020 series. Back and forth movement of all tables are performed with servo motors.





With Servo Motor : Standard HD-F 3015, Option HD-F 4020




With Asynchronous Motor: Standard HD-F 4020 - 6020

Multi Chambers High Efficient Suction System

With the multi chambers high efficient system offers the ability to make an equal amount of suction during the cutting operation of the whole machine cutting area.





Easy Access Side Door

There is standart side door to access the back part of the cutting sheet and correct the cutting parts positions during the operation. This side door also used by the service team of the laser machine when the maintenance will be done.





Scrap Conveyor

The optional lateral automatic scrap conveyors allow the removal of scrap pieces from the working area without the need to interrupt the cutting process. The sideways operation of the short conveyors allow for easy maintenance and trouble-free running.





Bevel Head ± 45 °

Bevel Head for vertical and bevel cuts from 0 $^{\circ}$ to 45 $^{\circ}$. Optimal results provided through the combination of 5 axis interpolation and software . Positive and negative bevel angles in one part.





Control Panel

The controller has a Durma operator interface and a complete cutting database for all standard cutting applications. The database includes the cutting parameters for standard materials (steel, stainless steel, aluminum) for common thickness ranges. Based on these reference values the operator can easily improve the cutting quality for different types of materials.

- Sinumerik 840 D SL
- IFP1900 19" Touch Screen
- IPC427 E Intel İ5-6442EQ
- 8GB SD Ram DDR3WIN10/SSD 240 GB
- Ethernetx3
- USBx4
- PCI x1
- CF Card
- DPP

Durma Cloud

Actual state of machine can be traced, Operator can leave machine when program is too long Cutted parts can be reported, Retrospective or periodic reports can be created,

Cost calculations can be done,

Consumption calculations can be done,

Running duration, standby duration, productivity calculations can be done,

Error messages and error reasons can be inspected







CAD/CAM Software

Lantek - Metalix

- Advanced optimisation: tools optimisation
- Fast tool way collision protection. Toolway optimisation to prevent damage from possible deformed material Writings supported by your operating system can be applied directly on the material to be cut
- Cutting direction, clockwise or opposite is supported
- Advanced corner applications provide perfect corners and soft cutting.
- Fillets, cooling, slowing down, circulation
- Shared Cuttings: This function is especially useful for thick plates and reduces the need of marking holes during cutting
- Automatic entry point
- Fully automatic cutting
- Z-Axis control



Lantek



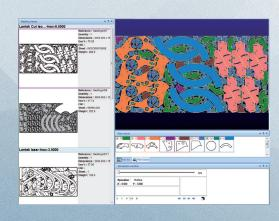
Metalix



Lantek inside



Metalix MT software




Experience The Difference of DURMA HD-FL

Chiller **DURMA** Laser power source and cutting head is chilled Filter with specially designed, low Used to eliminate dust, particles and energy consuming, high effiharmful fumes, generated during cutcient chiller unit. ting. It is fully automatic dust collecting shake filter. Rigid Body Shuttle DURMA Table HD-F 3015 Scrap Conveyor Operator Multi Chamber Suction System Control Unit Safety Equipment Ergonomic Work Space For Operator

HD-F / HD-FL FIBER LASER

	3015	4020	6	020	8020	12020	
X Axis	3060	4100	6	150	8200	12200	mm
Y Axis	1530	2100	2	100	2100	2100	mm
Z Axis	160	185	1	185	185	185	mm
Max. Sheet Size	3048 x 1524	4064x2032	6096	6x2032	8128x2032	12192x2032	mm
Max. Sheet Weight	315	315	3	315	315	315	Kg/m²
	Rack&Pinion HD-F			Lineer System HD-FL			

	Rack&Pinion HD-F	Lineer System HD-FL	
X Axis	120	160	m/min.
Y Axis	120	160	m/min.
Synchronous	170	226	m/min.
Acceleration	28	35	m/s²
Positional Accuracy	±0,05	±0,03	mm
Repeatability	±0,05	±0,03	mm



User Friendly

Ergonomic

Efficient

Fast

Reliable Brand



HD-FFFIBER LASER

	HD-FF 3015	
X Axis	3100	mm
Y Axis	1530	mm
Z Axis	140	mm
Max. Sheet Size	3048x1524	mm
Max. Sheet Weight	315	Kg/m²
	Rack & Pinion	
X Axis Speed	90	m/min.
X Axis Speed Y Axis Speed	90 90	m/min.
Y Axis Speed	90	m/min.
Y Axis Speed Speed (Synch.)	90 127	m/min.
Y Axis Speed Speed (Synch.) Acceleration (Synch.)	90 127 14	m/min. m/min. m/s²


Material Cutting Thickness (mm)*						
Material	2 kW	3 kW	4 kW	6 kW		
Mild Steel (s235jr)	12 (16)	16 (20)	20 (22)	25		
Stainless Steel (1.4301)	6 (8)	8 (10)	10 (12)	15 (20)		
Aluminium (AIMg3)	6 (8)	8 (10)	12 (15)	20 (25)		
Copper	3	5	6	10		
Brass	6	8	10	12		

^{*}Values in parentheses can be cut with little burr with of these resonators power.

Factors such as rust, shell formation, paint, label, pitch shifts on the surface, rolling defects, rusts on the surface of the material, affect the black sheet cutting negatively. The top and bottom surfaces of the material to be cut must be clean. The cutting quality and cutting speeds of sandblasted sheets vary.

Why HD-FF Fiber Laser?

- Best price and performance
- Cutting power up to 6 kW
- Fast & reliable
- High sensitivity
- Easy to use
- High quality
- Low operating cost



HD-F / HD-FL BH

2D Pipe and Profile Cutting



Mechanical tightening and loosening the chuck is done with the apparatus fixed on the mirror.



Tube – Profile Cutting Technical Features					
Cutting length	mm	3.000 mm (Chuck 6.000 mm through,<Ø130 mm)			
Maximum tube loading	Kg	120			
Laser power supply		2-10 kW			
Working diameter	min./max.	Ø30 / Ø400			
Max. tube thickness	mm	Up to 12 mm depending on material and laser power			
Square profile cutting	max.	250 x 250 mm			
Max. positioning speed X / Y	m/min.	100			
Cutting accuracy	mm	+/- 0,5 / 1000			
Materials		Mildsteel / Stainless / Aluminum / Copper / Brass			

DURMA DURMA

HD-F COMBI

2D Cutting & Pipe and Profile Cutting



Pipe - Profile Cutting Technical Data (HD-F 3015 & HD-F 4020 & HD-F 6020)					
Max. Pipe Diameter	170	mm			
Max. Square Profile Dimension	120x120	mm			
Max. Rectangle Profile Dimension	150x100	mm			
Min. Pipe Diameter	20 (12 Ops.)	mm			
Max. Material Length	6500	mm			
Max. Material Length for Auto Unloading*	4500	mm			
Max. Material Length for Manual Unloading**	6000	mm			
Max. Material Weight	37,5	kg/m			
Max. Total Material Weight	210	kg			
Cutting Tolerance***	±0.2	mm			

^{* 6500} mm for HD-F 6020 ** 6500 mm for HD-F 6020 *** The maximum cutting precision on the part depends on the type of profile and the production method.

HD-FO FIBER LASER



User Friendly

Ergonomic

Efficient

Fast

Reliable Brand

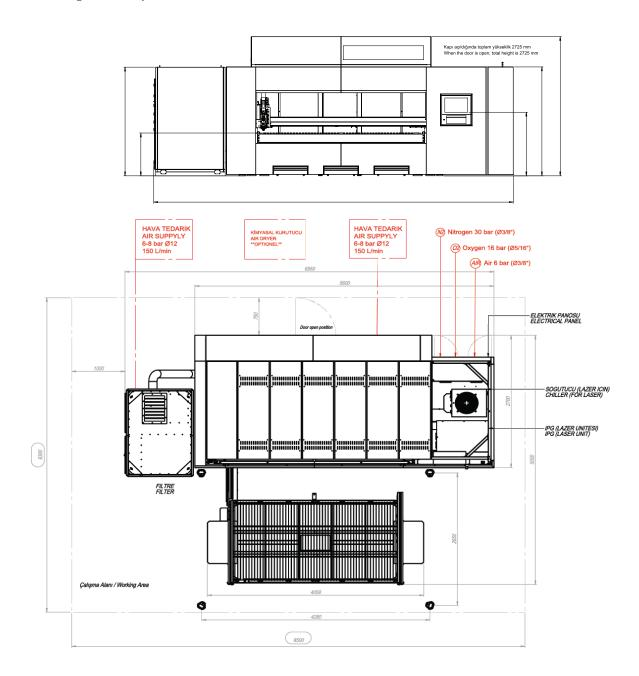




SPECIFICALLY DESIGNED ACCORDING TO LAYOUT

HDFO fiber lasers, stand out with their speed, high quality materials, efficiency and industrial design. The loading and unloading of the material to be cut requires less effort when the shuttle table is not required.

- User Friendly
- Low Running Costs
- Quick Opening Front Door
- Easy Access To Cutting Area Compact
- Bridge Design
- Fast Packing & Delivery



HD-FO FIBER LASER

Cutting axes				
X Axes	304	8	m	m
Y Axes	153	1530		
Z Axes	125	125 mm		
Max. Sheet Dimensions	3.048 x 3	1.524	m	m
Max. Sheet Weight	575	5	k	g
Dynamics				
Max. Speed X Axis	90		m/n	nin.
Max. Speed Y Axis	90		m/n	nin.
Max. Speed Z Axis	30		m/n	nin.
Max. Synchronized Hız (X-Y)	127	127 m/min.		
Max. Synchronized Acceleration	14	14 m/s²		
Positioning Tolerance	± 0,0	05	m	m
Repeatability	± 0,0	05	m	m
Control Unit				
CNC		BOSCH F	REXROTH	
Screen		19" Touc	h Screen	
Laser Cutting Head				
Туре		Precitec Lightcu	tter / DURMA	
Focal Distance (mm)		150)	
Focal Type		Aut	0	
Material Cutting Thickness (mm)			
Material	YLR 1000 (1kW)	YLS 2000 (2kW)	YLR 3000 (3kW)	YLS 4000 (4kW
Mild Steel (s235jr)	8	12	16	20
Stainless Steel (1.4301)	4	6	8	10
Aluminium (AIMg3)	4	6	8	12
Copper	2	3	5	6
Brass	4	6	8	10


MANUAL CUTTING TABLE

The machine is designed especially for the customers who has layout problems. Sheet loading and unloading is extremely easy in cases where no shuttle table is needed.



COMPACT, MODERN AND ERGONOMIC LAY-OUT

Helping of the compact layout of the machine, sheet loading, cutting and unloading operations are performed by using less space and less operations





PNEUMATIC SHUTTLE TABLE (OPTION)

As standard there is a manual cutting table. Optionally, with your 1 or 2 KW power source order, you can get a pneumatic shuttle table.



EASY ACCES TO CUTTING AREA WITH BACK DOOR


Rear door for use when cutting is required.

This rear door is also used during machine maintenance





HD-FA 5 AXIS LASER



26

User Friendly

Ergonomic

Efficient


Fast

Reliable Brand

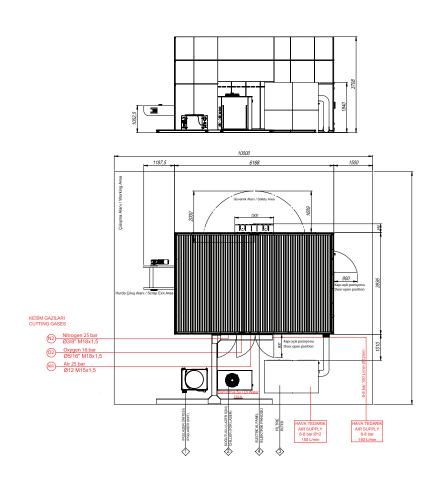


THE 5 AXIS FIBER LASER SYSTEM FOR AUTOMOTIVE AND AEROSPACE INDUSTRY

DURMA 5 axis fiber laser system will be your best partner for automotive and any other high-sense and 3D complex part production. +%25 increased processing space due to same concept machines. For gratify cutting performance, strong machine frame and rotary table provide best quality.



- Modern and Compact Design
- Easy to use Fixture
- Globally High Performance Components
- High Quality 3D Cutting
- Low Energy Consumption
- Faster, Reliable, Efficient



HD-FA TECHNICAL SPECIFICATION	DNS	
X axis stroke	3.000 mm	
Y axis stroke	1.500 mm	
Z axis stroke	650 mm	
B axis	±135°	
C axis	±360°xn	
Max. Synchronous Speed	173 m/min.	
Max. Synchronous Acceleration	1,73 G	
Positional Accuracy	±0.08 mm	
Repeatability	±0.08 mm	

MACHINE SIZES

Machine Size	6168 mm x 3936 mm h= 3700 mm
Working Area	9.000 mm x 10.000 mm (Secure area)
Rotary Table's Door Length	4.000 mm
Machine Weight	16.000 kg

CUTTING THICKNESS mm				
Power	2 kW	3 kW	4 kW	
Mild Steel (mm)	12	16	20	
Stainless (mm)	6	8	10	
Aluminum (AIMg3) (mm)	6	8	12	
Brass (mm)	6	8	10	
Copper (mm)	3	5	6	

CUTTING HEAD

Туре	3D
Focus	Automatic

CONTROL UNIT

CNC	SIEMENS SINUMERIK 840D SL
Screen	19" Touch panel

FILTER

Capacity	2.500 m³/h - 4 kW

CHILLER

Chiller for 2 kW	IPG LG 71
Chiller for 3 kW	IPG LG 170
Chiller for 4 kW	IPG LG 171





SPECIAL APPLICATIONS

Turkey's Biggest and Fastest Laser



HD-F 20030

Cutting Length 20.000 mm
Cutting Width 3.000 mm
Power 20 kW

Bevel +/- 45° Cutting Option



HD-F 20030

HD-F 20030 Technical Data		
X Axis	20100 mm	
Y Axis	3070 mm	
Z Axis	165 mm	
Max. sheet size	20090 x 3048 mm	
X Axis max. speed	60 m/min.	
Y Axis max. speed	60 m/min.	
Z Axis max. speed	30 m/min.	
X-Y Axes synch. speed	85 m/min.	
X-Y Axes synch. accelaration	14 m/s ²	
Positioning tolerance	0.05 mm	




Automatic Loading – Unloading Units Solutions For Your Job

Manual loading-unloading systems

Semi automatic loading-unloading systems

Automaticloading-unloading systems




	4020
Sheet Length (Max.) 500 - 3.000 mm 500 Sheet Width (Max.) 500 - 1.500 mm 500 Sheet Thickness 10 mm Max. Loading Capacity 360 kg.	4020
Sheet Width (Max.) 500 - 1.500 mm 500 Sheet Thickness 10 mm Max. Loading Capacity 360 kg.	1020
Sheet Thickness 10 mm Max. Loading Capacity 360 kg.) - 4.000 mm
Max. Loading Capacity 360 kg.) - 2.000 mm
V D	6 mm
Vacuum Pad Qty. 6 sec.	450 kg
	8 sec.
Rotation angle (Max.) 260°	260°
CONSUMPTION VALUES	
Elektricity 0.5 kW	0.5 kW
Compressed Air 3 m³/h 7 bar 3r	n³/h 7 bar

DURMA DURMA

D-LOADER 3015 / 4020		
Technical Data	3015	4020
Sheet Length (Max.)	500 - 3.000 mm	500 - 4.000 mm
Sheet Width (Max.)	500 - 1.500 mm	500 - 2.000 mm
Sheet Thickness	0,5 - 25 mm	0,5 - 25 mm
Max. Loading Capacity	900 kg.	1.600 kg
Vacuum Pad Qty.	12 pcs.	18 pcs.
Total Cycle Time	60-75 sec. (depends on loading height)	65-85 sec.(depends on loading height)
Working Area	4.200 x 4.100 mm h= 2.260 mm	5.500 x 5.400 mm h= 2.720 mm
Rotation angle (Max.)	90°	90°
Elektricity	3 kW	4 kW
Compressed Air	6 m³/h7 bar	10 m³/h7 bar



DURMA RAPID SERVER 3015 / 4020 / 6020			
Technical Specifications	3015	4020	6020
Sheet Sizes	800 - 800 mm	1.000 - 1.000 mm	1.000 - 1.000 mm
Length	1.000, 1.500, 2.000, 2.500, 3.000 mm	1.000, 1.500, 2.000, 2.500, 3.000, 3.500, 4.000 mm	1.000, 1.500, 2.000, 2.500, 3.000, 3.500, 4.000, 6.000 mm
Width	1.000,1.250,1.500 mm	1.000,1.250,1.500, 2.000 mm	1.000,1.250,1.500, 2.000 mm
Thickness	0,5 - 25 mm	0,5 - 25 mm	0,5 - 25 mm
Max. Sheet Size	3.050 x 1.525 mm	4.064 x 2.032 mm	6.096 x 2.032 mm
Max. Loadable Sheet Loading Weight	5.000 kg	6.000 kg	9.000 kg
Max. Sheet Loading Height	250 mm	250 mm	250 mm
Cycle Time	50 sec	70 sec	90 sec
Workspace	6.950 x 5.200 mm h= 3.400 mm	8.000 x 18.500 mm h=3.850 mm	8.000 x 24.750 mm h=3.850 mm
Dual Sheet Sensor	Yes	Yes	Yes
Sheet Separation System	Yes	Yes	Yes




DURMA TOWER 3015 / 4020 / 6020			
Teknik Özellikler	3015	4020	6020
Sheet Sizes	800 - 800 mm	1.000 - 1.000 mm	1.000 - 1.000 mm
Length	1.000, 1.500, 2.000, 2.500, 3.000 mm	1.000, 1.500, 2.000, 2.500, 3.000, 3.500, 4.000 mm	1.000, 1.500, 2.000, 2.500, 3.000, 3.500, 4.000, 6.000 mm
Width	1.000,1.250,1.500 mm	1.000,1.250,1.500, 2.000 mm	1.000,1.250,1.500, 2.000 mm
Thickness	0,5 - 25 mm	0,5 - 25 mm	0,5 - 25 mm
Max. Sheet Size	3.050 x 1.525 mm	4.064 x 2.032 mm	6.096 x 2.032 mm
Max. Sheet Metal Loading Weight That Can Be Loaded On The Pallet	3.000 kg	4.000 kg	5.000 kg
Pallet Numbers	10	10	10
Total Loadable Sheet Weight	30.000 kg	40.000 kg	50.000 kg
Max. Sheet Loading Height	85 mm	85 mm	85 mm
Cycle Time	50 sec	60 sec	90 sec
Workspace	6.950 x 5.200 mm h= 3.400 mm	8.000 x 18.500 mm h=3.850 mm	8.000 x 24.750 mm h=3.850 mm
Dual Sheet Sensor	Yes	Yes	Yes
Sheet Separation System	Yes	Yes	Yes
Electric Power	23 kW	38 kW	40 kW
Compressed Air	1.400 lt/min 7 bar	1.400 lt/min 7 bar	1.400 lt/min 7 bar





SPECIAL APPLICATIONS









Fast on Service and Spare Parts

DURMA provides the best level of service and spare parts with qualified personnel and spare parts in stock. Our experienced and professional service personnel are always ready at your service. Our professional training and application enriched courses will give you an advantage to use our machinery.



Consultancy



Spare Parts



R&D Center



After Sales Service



Solution Center



Service Agreements



Software



Training



Flexible Solution



PANEL BENDER



PUNCH



PLASMA



L ANGLE PROCESSING CENTER



IRON WORKER



POWER OPERATED SHEAR



PRESS BRAKE



VARIABLE RAKE SHEAR



TUBE LASER CUTTING



FIBER LASER



ROLL BENDING



PROFILE BENDING



CORNER NOTCHER

FIBER LASER

Technologies

Durmazlar Makina San. ve Tic. A.Ş. OSB 75. Yıl Bulvarı Nilüfer-Bursa / Türkiye P: +90 224 219 18 00 F: +90 224 242 75 80 info@durmazlar.com.tr

www.durmazlar.com.tr





Durmazlar Makina San. Tic. A.Ş. has right to change catalogue values and machine technical details without notice.

EN 2023/02/V17